Extract from our online catalogue:

cube ultrasonic sensors

Current to: 2023-07-11



cube ultrasonic sensors – easy installation: no tools required thanks to QuickLock mounting bracket.

HIGHLIGHTS

- > Cubic miniature housing > only 40 mm x 40 mm x 40 mm
- > Sensor head > mountable in 5 positions
- > Easily visable LED display > in any mounting position
- > Convenient QuickLock mounting bracket
- > IO-Link interface > for support of the new industry standard
- > Smart Sensor Profiles > more transparency between IO-Link Devices

BASICS

- ➤ 1 Push-Pull switching output ➤ pnp or npn basis
- ➤ 1 Push-Pull switching output and 1 analogue output ➤ or switchable to second switching output
- > 3 detection ranges with a measurement range of 65 mm to 5 m
- > microsonic Teach-in by using button T1 and T2
- Temperature compensation
- > 9−30 V operating voltage
- > LinkControl > for configuration of sensors from a PC

Description

The cube ultrasonic sensors

are designed in a cubic housing for demanding applications. The cube is available with the QuickLock mounting bracket. This allows the sensor to be mounted quickly and easily.



cube sensor with QuickLock mounting bracket

The cube can be easily turned in 5 positions thanks to the rotating sensor head. The convenient mounting allows flexible use in numerous applications.

Four LEDs

show all operating states in any mounting position. The sensor status is clearly visable.

There are two output stages available:



1 Push-Pull switching output in pnp- or npn-circuitry

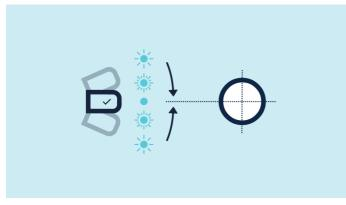


1 Push-Pull switching output and 1 analogue output or switchable to 2. switching output

With LinkControl or IO-Link, the analogue output can be deactivated and a second Push-Pull switching output activated instead. The second switching output could be used in level monitoring, for example, to control the overflow.

New! With the internal alignment assistance

the sensor can be optimally aligned to the object during installation.



cube sensor using alignment assistance

Using the two Teach-in buttons T1 and T2

the cube sensors can be be easily set (microsonic Teach-in).

IO-Link

cube ultrasonic sensors support IO-Link in version 1.1 as well as Smart Sensor Profile.

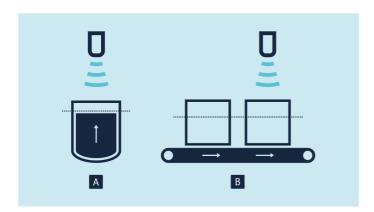
Set cube sensor via Teach-in procedure

The cube sensors with switching output have three operating modes:

- > Single switching point (Method A and B)
- > Two-way reflective barrier
- > Window mode

The operating mode single switching point (Method A)

is suitable for applications, in which the actual distance to the object is also the switching point. A typical application is level control, where the ultrasonic sensor detects the filling level vertically from above during the filling process. The taught switching point corresponds to the maximum filling level.

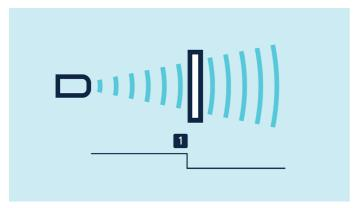


The operating mode single switching point +8 % (Method B)

is recommended by objects, which move into the detection area from the side. In this case the switching distance is set 8 % further than the actual measured distance to the object. This ensures a reliable switching distance even if the height of the objects varies slightly.

Teach-in of a single switching point (Method A)

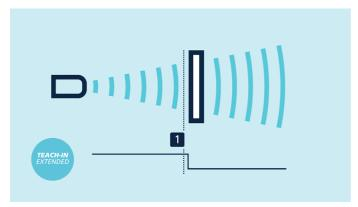
- > Place object to be detected (1) at the desired distance
- > Push button T2 for about 3 seconds
- > Then push button T2 again for about 1 second



Teach-in of a switching point (Method A)

Teach-in of a single switching point +8% (Method B)

- > Place object to be detected (1) at the desired distance.
- > Push button T2 for about 3 seconds.
- > Then push button T2 again for about 3 seconds.

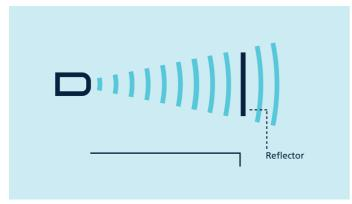


Teach-in of a switching point +8% (Method B)

Teach-in of a two-way reflective barrier

with a fixed mounted reflector

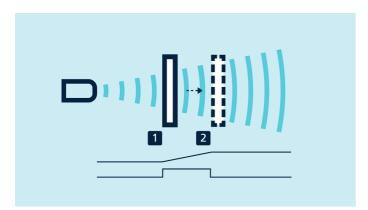
- > Push button T2 for about 3 seconds
- > Then push button T2 again for about 10 seconds



Teach-in of a two-way reflective barrier

For setting the analogue output

- > Initially position the object to be detected to the sensor-close window limit (1)
- > Push button T1 for about 3 seconds
- > Then move the object to the sensor-distant window limit (2)
- > Then push button T1 again for about 1 second



Teach-in of an analogue characteristic or a window with two switching points

For configuration of a window

with two switching points on a single switching output, the procedure is the same as setting the analogue characteristic.

Analogue sensors

check the connected working resistance at the output and automatically switch to 4–20 mA current output or 0–10 V voltage output.

NCC/NOC

and rising/falling analogue characteristics can also be set via the buttons.

LinkControl

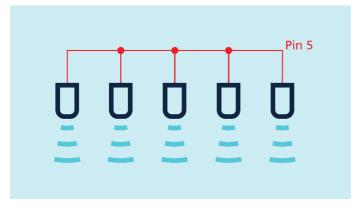
permits comprehensive parameterisation of cube ultrasonic sensors via the LinkControl-Adapter LCA-2 which connects the sensors to the PC.



Sensor connected to the PC via LCA-2 for programming

Easy to synchronise

If several cube ultrasonic sensors are operated in one application, the can be synchronised via pin 5 to prevent.



Synchronisation über Pin 5

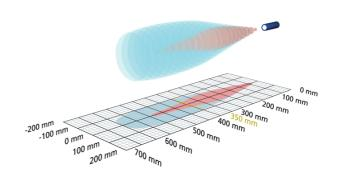
If more than 10 sensors must be synchronised, this can be carried out with the SyncBox1, which is available as an accessory. Synchronisation via pin 5 is also possible in IO-Link mode.

© 2023 microsonic GmbH

cube-35/F

scale drawing

detection zone





1 x Push-Pull



measuring range	65 - 600 mm
design	cuboidal
operating mode	IO-Link proximity switch/reflective mode reflective barrier window mode
particularities	small cuboidal design IO-Link version 1.1 Smart Sensor Profile QuickLock mounting bracket

ultrasonic-specific

means of measurement	echo propagation time measurement
transducer frequency	400 kHz
blind zone	65 mm
operating range	350 mm
maximum range	600 mm
resolution	0.056 mm
reproducibility	± 0.15 %
accuracy	± 1 % (temperature drift internally compensated)

operating voltage U _B	9 - 30 V d.c., reverse polarity protection
voltage ripple	± 10 %
no-load current consumption	≤ 50 mA
type of connection	5-pin M12 initiator plug

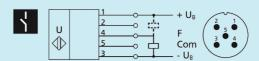
cube-35/F

outputs	
output 1	switching output Push-Pull, U_B -3 V, $-U_B$ +3 V, I_{max} = 100 mA NOC/NCC adjustable, short-circuit-proof
switching hysteresis	5 mm
switching frequency	12 Hz
response time	64 ms
delay prior to availability	< 300 ms
inputs	
input 1	com input synchronisation input teach-in input
IO-Link	
product name	cube-35/F
product ID	43280
SIO mode support	yes
COM mode	COM2 (38,4 kBaud)
min. cycle time	16 ms
format of process data	16 Bit, R, UNI16
content of process data	Bit 0: state SSC1; Bit 2-4: signal stability; Bit 5-7: signal level; Bit 8-15: scale (Int. 8); Bit 16-31: measured value (Int. 16)
ISDU paramter	Identification, measuring configuration, switched output, filter, temperature compensation, operation
system commands	SP1 Teach-in, SP2 Teach-in, factory settings
Smart Sensor Profile	yes
IODD version	IODD version 1.1
housing	
housing material	PA
ultrasonic transducer	polyurethane foam, epoxy resin with glass contents
class of protection to EN 60529	IP 67
operating temperature	-25°C to +70°C
storage temperature	-40°C to +85°C
weight	120 g
	<u>, </u>

cube-35/F

technical features/characteristics	
temperature compensation	yes
controls	2 push-buttons
scope for settings	Teach-in via push-button Teach-in via com input on pin 5 LCA-2 with LinkControl IO-Link
Synchronisation	yes
multiplex	yes
indicators	2 x LED green, 2 x LED yellow
particularities	small cuboidal design IO-Link version 1.1 Smart Sensor Profile QuickLock mounting bracket

pin assignment




order no. cube-35/F

The content of this document is subject to technical changes. Specifications in this document are presented in a descriptive way only. They do not warrant any product features.

scale drawing

detection zone





2 x Push-Pull + 1 x analog 4-20 mA / 0-10 $\rm V$



measuring range design	65 - 600 mm cuboidal
operating mode	IO-Link proximity switch/reflective mode reflective barrier window mode analogue distance measurement
particularities	small cuboidal design IO-Link version 1.1 Smart Sensor Profile QuickLock mounting bracket 2nd output switchable

ultrasonic-specific

means of measurement	echo propagation time measurement
transducer frequency	400 kHz
blind zone	65 mm
operating range	350 mm
maximum range	600 mm
reproducibility	± 0.15 %
accuracy	± 1 % (temperature drift internally compensated)

operating voltage U _B	9 - 30 V d.c., reverse polarity protection
voltage ripple	± 10 %
no-load current consumption	≤ 50 mA
type of connection	5-pin M12 initiator plug

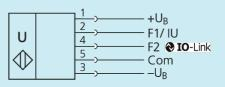
outputs	
output 1	switching output Push-Pull, U_B -3 V, $-U_B$ +3 V, I_{max} = 100 mA NOC/NCC adjustable, short-circuit-proof
output 2	analogue output current: 4-20 mA / voltage: 0-10 V (at $U_B \ge 15$ V), short-circuit-proof switchable rising/falling switching output Push-Pull, U_B -3 V, $-U_B$ +3 V, $I_{max} = 100$ mA NOC/NCC adjustable, short-circuit-proof
switching hysteresis	5 mm
switching frequency	12 Hz
response time	64 ms
delay prior to availability	< 300 ms
inputs	
input 1	com input synchronisation input teach-in input
IO-Link	
product name	cube-35/FFIU
product ID	43240
SIO mode support	yes
COM mode	COM2 (38,4 kBaud)
min. cycle time	16 ms
format of process data	16 Bit, R, UNI16
content of process data	Bit 0: state SSC1; Bit 1: state SSC2 or ASC1; Bit 2-4: signal stability; Bit 5-7: signal level; Bit 8-15: scale (Int. 8); Bit 16-31: measured value (Int. 16)
ISDU paramter	Identification, measuring configuration, switched output, filter, temperature compensation, operation
system commands	SP1 Teach-in, SP2 Teach-in, factory settings
Smart Sensor Profile	yes
IODD version	IODD version 1.1

housing	
material	PA
ultrasonic transducer	polyurethane foam, epoxy resin with glass contents
class of protection to EN 60529	IP 67
operating temperature	-25°C to +70°C
storage temperature	-40°C to +85°C
weight	120 g

technical features/characteristics

temperature compensation	yes
controls	2 push-buttons
scope for settings	Teach-in via push-button Teach-in via com input on pin 5 LCA-2 with LinkControl IO-Link
Synchronisation	yes
multiplex	yes
indicators	2 x LED green, 2 x LED yellow
particularities	small cuboidal design IO-Link version 1.1 Smart Sensor Profile QuickLock mounting bracket 2nd output switchable

pin assignment



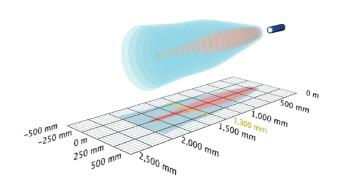
order no. cube-35/FFIU

The content of this document is subject to technical changes. Specifications in this document are presented in a descriptive way only. They do not warrant any product features.

cube-130/F

scale drawing

detection zone





1 x Push-Pull



measuring range	200 - 2.000 mm
design	cuboidal
operating mode	IO-Link proximity switch/reflective mode reflective barrier window mode
particularities	small cuboidal design IO-Link version 1.1 Smart Sensor Profile QuickLock mounting bracket

ultrasonic-specific

means of measurement	echo propagation time measurement
transducer frequency	200 kHz
blind zone	200 mm
operating range	1,300 mm
maximum range	2,000 mm
resolution	0,224 mm
reproducibility	± 0.15 %
accuracy	± 1 % (temperature drift internally compensated)

operating voltage U _B	9 - 30 V d.c., reverse polarity protection
voltage ripple	± 10 %
no-load current consumption	≤ 50 mA
type of connection	5-pin M12 initiator plug

cube-130/F

outputs	
output 1	switching output Push-Pull, U_B -3 V, $-U_B$ +3 V, I_{max} = 100 mA NOC/NCC adjustable, short-circuit-proof
switching hysteresis	20 mm
switching frequency	8 Hz
response time	96 ms
delay prior to availability	< 300 ms
inputs	
input 1	com input synchronisation input teach-in input
IO-Link	
product name	cube-130/F
product ID	43380
SIO mode support	yes
COM mode	COM2 (38,4 kBaud)
min. cycle time	24 ms
format of process data	16 Bit, R, UNI16
content of process data	Bit 0: state SSC1; Bit 2-4: signal stability; Bit 5-7: signal level; Bit 8-15: scale (Int. 8); Bit 16-31: measured value (Int. 16)
ISDU paramter	Identification, measuring configuration, switched output, filter, temperature compensation, operation
system commands	SP1 Teach-in, SP2 Teach-in, factory settings
Smart Sensor Profile	yes
IODD version	IODD version 1.1
housing	
material	PA
ultrasonic transducer	polyurethane foam, epoxy resin with glass contents
class of protection to EN 60529	IP 67
operating temperature	-25°C to +70°C
storage temperature	-40°C to +85°C
weight	120 g

cube-130/F

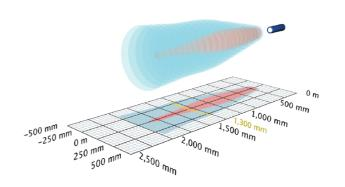
technical features/characteristics	
temperature compensation	yes
controls	2 push-buttons
scope for settings	Teach-in via push-button Teach-in via com input on pin 5 LCA-2 with LinkControl IO-Link
Synchronisation	yes
multiplex	yes
indicators	2 x LED green, 2 x LED yellow
particularities	small cuboidal design IO-Link version 1.1 Smart Sensor Profile QuickLock mounting bracket

order no. cube-130/F

The content of this document is subject to technical changes. Specifications in this document are presented in a descriptive way only. They do not warrant any product features.

scale drawing

detection zone





2 x Push-Pull + 1 x analog 4-20 mA / 0-10 $\rm V$



measuring range design	200 - 2.000 mm cuboidal
operating mode	IO-Link proximity switch/reflective mode reflective barrier window mode analogue distance measurement
particularities	small cuboidal design IO-Link version 1.1 Smart Sensor Profile QuickLock mounting bracket 2nd output switchable

ultrasonic-specific

means of measurement	echo propagation time measurement
transducer frequency	200 kHz
blind zone	200 mm
operating range	1,300 mm
maximum range	2,000 mm
reproducibility	± 0.15 %
accuracy	± 1 % (temperature drift internally compensated)

operating voltage U _B	9 - 30 V d.c., reverse polarity protection
voltage ripple	± 10 %
no-load current consumption	≤ 50 mA
type of connection	5-pin M12 initiator plug

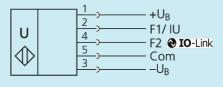
outputs	
output 1	switching output
output i	Push-Pull, U_B -3 V, $-U_B$ +3 V, I_{max} = 100 mA
	NOC/NCC adjustable, short-circuit-proof
output 2	analogue output current: 4-20 mA / voltage: 0-10 V (at $U_B \ge 15$ V), short-circuit-proof switchable rising/falling switching output Push-Pull, U_B -3 V, $-U_B$ +3 V, $I_{max} = 100$ mA NOC/NCC adjustable, short-circuit-proof
switching hysteresis	20 mm
switching frequency	8 Hz
response time	96 ms
delay prior to availability	< 300 ms
inputs	
input 1	com input synchronisation input teach-in input
IO-Link	
product name	cube-130/FFIU
product ID	43340
SIO mode support	yes
COM mode	COM2 (38,4 kBaud)
min. cycle time	24 ms
format of process data	16 Bit, R, UNI16
content of process data	Bit 0: state SSC1; Bit 1: state SSC2 or ASC1; Bit 2-4: signal stability; Bit 5-7: signal level; Bit 8-15: scale (Int. 8); Bit 16-31: measured value (Int. 16)
ISDU paramter	Identification, measuring configuration, switched output, filter, temperature compensation, operation
system commands	SP1 Teach-in, SP2 Teach-in, factory settings
Smart Sensor Profile	yes
IODD version	IODD version 1.1

housing	
material	PA
ultrasonic transducer	polyurethane foam, epoxy resin with glass contents
class of protection to EN 60529	IP 67
operating temperature	-25°C to +70°C
storage temperature	-40°C to +85°C
weight	120 g

technical features/characteristics

temperature compensation	yes
controls	2 push-buttons
scope for settings	Teach-in via push-button Teach-in via com input on pin 5 LCA-2 with LinkControl IO-Link
Synchronisation	yes
multiplex	yes
indicators	2 x LED green, 2 x LED yellow
particularities	small cuboidal design IO-Link version 1.1 Smart Sensor Profile QuickLock mounting bracket 2nd output switchable

pin assignment



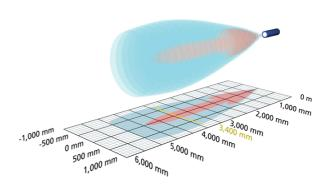
order no. cube-130/FFIU

The content of this document is subject to technical changes. Specifications in this document are presented in a descriptive way only. They do not warrant any product features.

cube-340/F

scale drawing

detection zone





1 x Push-Pull



measuring range	350 - 5.000 mm
design	cuboidal
operating mode	IO-Link proximity switch/reflective mode reflective barrier window mode
particularities	small cuboidal design IO-Link version 1.1 Smart Sensor Profile QuickLock mounting bracket

ultrasonic-specific

means of measurement	echo propagation time measurement
transducer frequency	120 kHz
blind zone	350 mm
operating range	3,400 mm
maximum range	5,000 mm
resolution	0,224 mm
reproducibility	± 0.15 %
accuracy	± 1 % (temperature drift internally compensated)

operating voltage U _B	9 - 30 V d.c., reverse polarity protection
voltage ripple	± 10 %
no-load current consumption	≤ 50 mA
type of connection	5-pin M12 initiator plug

cube-340/F

outputs	
output 1	switching output Push-Pull, U _B -3 V, -U _B +3 V,I _{max} = 100 mA NOC/NCC adjustable, short-circuit-proof
switching hysteresis	50 mm
switching frequency	4 Hz
response time	166 ms
delay prior to availability	< 300 ms
inputs	
input 1	com input synchronisation input teach-in input
IO-Link	
product name	cube-340/F
product ID	43480
SIO mode support	yes
COM mode	COM2 (38,4 kBaud)
min. cycle time	41,6 ms
format of process data	16 Bit, R, UNI16
content of process data	Bit 0: state SSC1; Bit 2-4: signal stability; Bit 5-7: signal level; Bit 8-15: scale (Int. 8); Bit 16-31: measured value (Int. 16)
ISDU paramter	Identification, measuring configuration, switched output, filter, temperature compensation, operation
system commands	SP1 Teach-in, SP2 Teach-in, factory settings
Smart Sensor Profile	yes
IODD version	IODD version 1.1
housing	
material	PA
ultrasonic transducer	polyurethane foam, epoxy resin with glass contents
class of protection to EN 60529	IP 67
operating temperature	-25°C to +70°C
storage temperature	-40°C to +85°C
weight	130 g

cube-340/F


technical features/characteristics	
temperature compensation	yes
controls	2 push-buttons
scope for settings	Teach-in via push-button Teach-in via com input on pin 5 LCA-2 with LinkControl IO-Link
Synchronisation	yes
multiplex	yes
indicators	2 x LED green, 2 x LED yellow
particularities	small cuboidal design IO-Link version 1.1 Smart Sensor Profile QuickLock mounting bracket

pin assignment The state of t

The content of this document is subject to technical changes. Specifications in this document are presented in a descriptive way only. They do not warrant any product features.

scale drawing

detection zone





2 x Push-Pull + 1 x analog 4-20 mA / 0-10 $\rm V$



measuring range design	350 - 5.000 mm cuboidal
operating mode	IO-Link proximity switch/reflective mode reflective barrier window mode analogue distance measurement
particularities	small cuboidal design IO-Link version 1.1 Smart Sensor Profile QuickLock mounting bracket 2nd output switchable

ultrasonic-specific

means of measurement	echo propagation time measurement
transducer frequency	120 kHz
blind zone	350 mm
operating range	3,400 mm
maximum range	5,000 mm
reproducibility	± 0.15 %
accuracy	± 1 % (temperature drift internally compensated)

operating voltage U _B	9 - 30 V d.c., reverse polarity protection
voltage ripple	± 10 %
no-load current consumption	≤ 50 mA
type of connection	5-pin M12 initiator plug

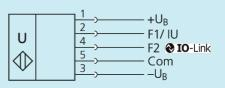
outputs	
output 1	switching output Push-Pull, U_B -3 V, $-U_B$ +3 V, I_{max} = 100 mA NOC/NCC adjustable, short-circuit-proof
output 2	analogue output current: 4-20 mA / voltage: 0-10 V (at $U_B \ge 15$ V), short-circuit-proof switchable rising/falling switching output Push-Pull, U_B -3 V, $-U_B$ +3 V, $I_{max} = 100$ mA NOC/NCC adjustable, short-circuit-proof
switching hysteresis	50 mm
switching frequency	4 Hz
response time	166 ms
delay prior to availability	< 300 ms
inputs	
input 1	com input synchronisation input teach-in input
IO-Link	
product name	cube-340/FFIU
product ID	43440
SIO mode support	yes
COM mode	COM2 (38,4 kBaud)
min. cycle time	41,6 ms
format of process data	16 Bit, R, UNI16
content of process data	Bit 0: state SSC1; Bit 1: state SSC2 or ASC1; Bit 2-4: signal stability; Bit 5-7: signal level; Bit 8-15: scale (Int. 8); Bit 16-31: measured value (Int. 16)
ISDU paramter	Identification, measuring configuration, switched output, filter, temperature compensation, operation
system commands	SP1 Teach-in, SP2 Teach-in, factory settings
Smart Sensor Profile	yes
IODD version	IODD version 1.1

housing	
material	PA
ultrasonic transducer	polyurethane foam, epoxy resin with glass contents
class of protection to EN 60529	IP 67
operating temperature	-25°C to +70°C
storage temperature	-40°C to +85°C
weight	130 g

technical features/characteristics

technical reactives/entiracteristics	
temperature compensation	yes
controls	2 push-buttons
scope for settings	Teach-in via push-button Teach-in via com input on pin 5 LCA-2 with LinkControl IO-Link
Synchronisation	yes
multiplex	yes
indicators	2 x LED green, 2 x LED yellow
particularities	small cuboidal design IO-Link version 1.1 Smart Sensor Profile QuickLock mounting bracket 2nd output switchable

pin assignment



order no. cube-340/FFIU

The content of this document is subject to technical changes. Specifications in this document are presented in a descriptive way only. They do not warrant any product features.